

SAFETY CAGE CERTIFICATE

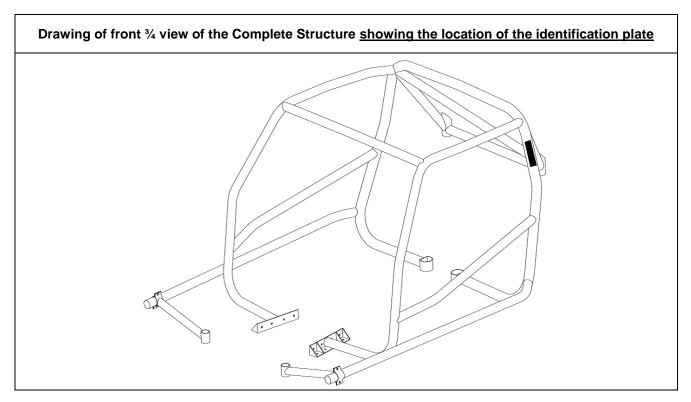
In compliance with FIA Homologation Regulations for Safety Cages

This Certificate is valid only for the Safety Cage bearing the Serial Number shown on Page 7 of 7

Safety Cage Manufacturer	<u>Custom Cages</u>	
Address	Baird Close, Drayton Fields	
	Daventry, Northamptonshire	
	NN11 8RY, U.K.	
Phone no. + email	+44 (0) 1327 872855 / info@customcages.co.uk	

The structure shown on this form is manufactured for the following vehicle:

Make	LOTUS	Model	ELAN	Year/Model Identifier	<u>'62-'73</u>
Vehicle Homologation Number(s)* *if applicable		<u>127</u>			




It is accepted by all parties and entities concerned with this document and its content that, in the last resort, the FIA holds full authority to testify to the regulatory validity of this certificate in case of difficulties regarding the application or interpretation of the rules and/or requirements referred to above





DETAILS OF STRUCTURE



All Dimensions ± 5mm

Method of attachment to Body Shell	BOLTING		
Weight of Safety Cage, inc. fastenings	<u>25.5</u>	kg	

This document is valid only if fully completed and issued as a validated original document by the Motor Sports Association United Kingdom (The issuing ASN).

It must be presented, in full, on demand to FIA or ASN delegates or Technical Scrutineers of the Meeting (Competition). The authorisation of this form by the issuing ASN certifies that the structure shown herein complies with the basic strength and configuration requirements of the FIA Homologation Regulations for Safety Cages.

It does not certify that the structure complies with the requirements of any particular competition or technical regulations.

This certificate becomes invalid if the structure is modified in any way from the design shown herein.

FOR THE USE OF THE ISSUING ASN ONLY

The issuing ASN, having been satisfied that the Safety Cage design identified in this Certificate has been demonstrated to meet the requirements of the FIA Homologation Regulations for Safety Cages, certifies that the design of the Safety Cage Structure is valid for use, subject to the restrictions listed below, in all events sanctioned by the issuing ASN and International events sanctioned by the FIA.

Name of Authorising Officers	John Symes	Joe Hickerton	
Position	Technical Director	Technical Administrator	AAGA
Signed		p	MSA
Date	21 st July 2015.	21.07.15	

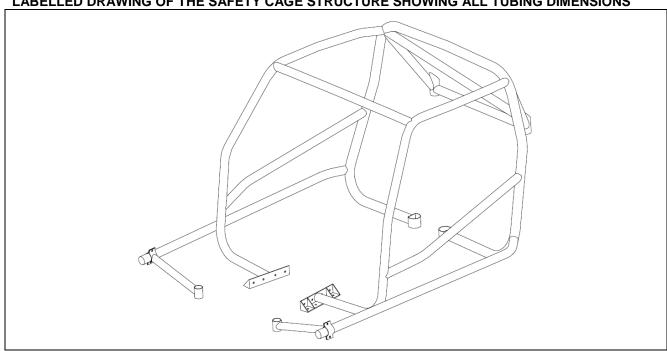
Remarks/Restrictions (For the use of the issuing ASN only)

FIA Appendix K use only

Approved in accordance with current FIA Appendix K - Appendix VII - Lotus Elan (26 and 26R)



LABELLED DRAWING OF THE SAFETY CAGE STRUCTURE SHOWING ALL TUBING DIMENSIONS



All Dimensions +	0.1mm	Show location of each type on drawing						
Tube / Member	Label	Grade of Steel	Grade of Steel External Wall Diameter (OD) Thickness					Tensile ength
Main Rollbar	All tubes	BS 4T45	38	mm	1.6	mm	700	N/mm ²
Front/Lateral Rollbar	All tubes	BS 4T45	38	mm	1.6	mm	700	N/mm²
Backstays	All tubes	BS 4T45	38	mm	1.6	mm	700	N/mm ²
Main rollbar Diagonal members	N/A			mm		mm		N/mm²
Backstay Diagonal members	All tubes	BS 4T45	38	mm	1.6	mm	700	N/mm ²
Roof Reinforcements	N/A			mm		mm		N/mm ²
Doorbars	All tubes	BS 4T45	38	mm	1.6	mm	700	N/mm ²
Windscreen Pillar Reinforcements	N/A			mm		mm		N/mm ²
Harness Bar	All tubes	BS 4T45	38	mm	1.6	mm	700	N/mm ²
				mm		mm		N/mm ²
				mm		mm		N/mm ²
				mm		mm		N/mm ²
				mm		mm		N/mm ²
				mm		mm		N/mm ²
				mm		mm		N/mm ²

14.9

15m maximum

Total length of all tubes < 40 mm OD



PHOTO/DRAWING 1



PHOTO 3 VIEW FROM SIDE OF CAR



PHOTO 5
REAR BACKSTAY TO BODY ATTACHMENT



PHOTO/DRAWING 2
REAR ¾ VIEW OF CAGE



PHOTO 4
MAIN ROLLBAR TO FLOOR ATTACHMENT



PHOTO 6
FRONT ROLLBAR TO FLOOR ATTACHMENT







PHOTO 7

FRONT ROLLBAR ATTACHMENT TO "A" PILLAR

IF NO PHOTOGRAPH IS ATTACHED, THE STRUCTURE DESCRIBED ON THIS FORM HAS NO "A" PILLAR ATTACHMENT

РНОТО 8

MAIN ROLLBAR ATTACHMENT TO "B" PILLAR

IF NO PHOTOGRAPH IS ATTACHED, THE STRUCTURE DESCRIBED ON THIS FORM HAS NO "B" PILLAR ATTACHMENT

PHOTO 9

ATTACHMENT TO FRONT SUSPENSION

IF NO PHOTOGRAPH IS ATTACHED, THE
STRUCTURE DESCRIBED
ON THIS FORM DOES NOT HAVE AN
ATTACHMENT TO THE FRONT SUSPENSION TOWERS

PHOTO 10

ANTI-INTRUSION DOORBAR - DRIVER



PHOTO 11

ANTI-INTRUSION DOORBAR - CO-DRIVER



PHOTO 12

SHOULDER HARNESS ATTACHMENT – DRIVER

IF NO PHOTOGRAPH IS ATTACHED, THE STRUCTURE DESCRIBED ON THIS FORM DOES NOT HAVE AN ATTACHMENT FOR THE SAFETY HARNESS SHOULDER STRAPS





PHOTO 13

SHOULDER HARNESS ATTACHMENT - CO-DRIVER

IF NO PHOTOGRAPH IS ATTACHED, THE STRUCTURE DESCRIBED ON THIS FORM DOES NOT HAVE AN ATTACHMENT FOR THE SAFETY HARNESS SHOULDER STRAPS **PHOTO 14**

LOCATION OF IDENTIFICATION PLATE



PHOTO 15

DETAIL OF IDENTIFICATION PLATE



Make: LOTUS Model: ELAN Cage No: LEL/11011/01A>> CC Job No: K>>>

Cert No: 15/2435

PHOTO 16

OTHER DETAILS OF CAGE

PHOTO	17
-------	----

OTHER DETAILS OF CAGE

PHOTO 18

OTHER DETAILS OF CAGE





V.I.N. or Chassis Identification Number	
Roll Cage Serial Number	

MANUFACTURER'S DECLARATION AND DETAILS:

I declare that the Safety Cage Structure described on this form and fitted to the vehicle described above:

- was constructed and installed in accordance with the specifications and design shown herein.
- has been manufactured so that all aspects of the Safety Cage design, including configuration and strength requirements and welded and demountable joints and mountings, will be in conformity with the requirements of the FIA Homologation Regulations for Safety Cages.
- has been identified by a permanent ID plate bearing the name or logo of the manufacturer, the ASN Certificate number and a unique manufacturer's serial number.

Manufacturer's Name	Custom Cages	
Address	Baird Close, Drayton Fields	∑ ⋒ ົ
	Daventry, Northamptonshire	E entry 3RY 355 55 58 ges.c
	NN11 8RY, U.K.	S 1 G Dav N11 8 3728 33007
Phone no. + email	+44 (0) 1327 872855 info@customcages.co.uk	Close, nts, Ni 1327 8 1327 8 custo
Signature	Insert signature here	1 Baird (Northa Tel: 0 Fax: C
Name of Signatory	Roger Nevitt	ш

MANUFACTURER'S AGENT: (For Safety Cages installed by an Agent)

The following Agent is authorised to act on the manufacturer's behalf to install this Safety Cage design.

Agent's Name	
Address	
Phone no. + email	

Instructions to the installer of the Safety Cage					
The ASN may list here any instructions it wishes to be followed for the processing of the certific	cate				